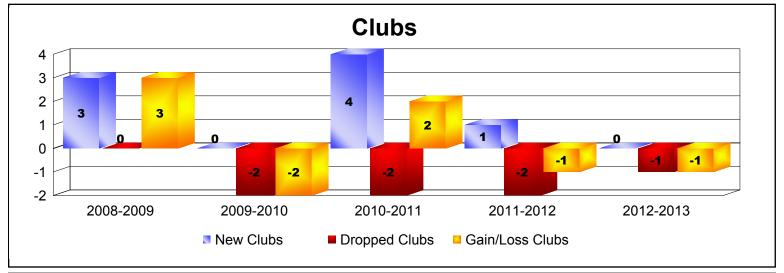
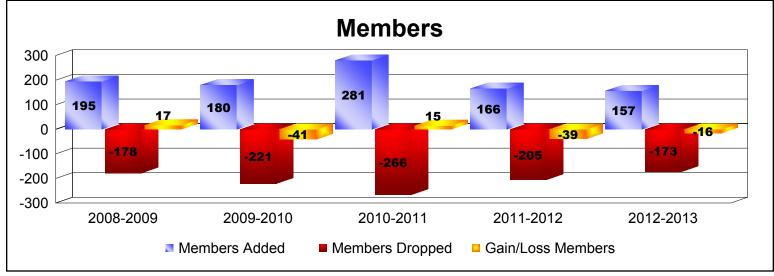
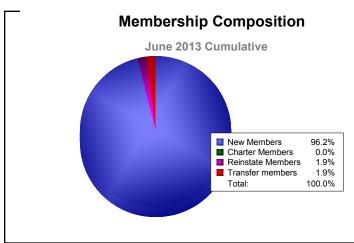
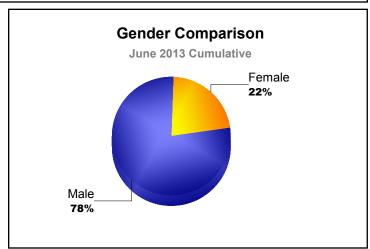
District 5 NE As of June 2013 Cumulative

Year	New Clubs	Dropped Clubs	Gain/ Loss Clubs	New Members	Charter Members	Reinstate Members	Transfer Members	Total Member Added	Total Members Dropped	Gain/ Loss Members
2008-2009	3	0	3	108	80	2	5	195	-178	17
2009-2010	0	-2	-2	168	0	10	2	180	-221	-41
2010-2011	4	-2	2	167	103	10	1	281	-266	15
2011-2012	1	-2	-1	111	33	7	15	166	-205	-39
2012-2013	0	-1	-1	151	0	3	3	157	-173	-16
Average	2	-1	0	141	43	6	5	196	-209	-13









MBR0065 Page 1 of 1 9/12/2013 11:21:07AM